

DGS-1100-05 Firmware Version: 1.10.002 DGS-1100-05 PROM Code Version: 1.0.4 DGS-1100-08 Firmware Version: 1.10.011 DGS-1100-08 PROM Code Version: 1.0.11 DGS-1100-08P Firmware Version: 1.10.004 DGS-1100-08P PROM Code Version: 1.0.1 DGS-1100-16/24 Firmware Version: 1.10.011 DGS-1100-16/24 PROM Code Version: 1.0.2 Published: Mar. 27, 2013

These release notes include important information about D-Link switch firmware revisions. Please verify that these release notes are correct for your switch:

- If you are installing a new switch, please check the hardware version on the device label; make sure that your switch meets the system requirement of this firmware version. Please refer to <u>Revision History and System Requirement</u> for detailed firmware and hardware matrix.
- If the switch is powered on, you can check the hardware version by checking the device information page on the web graphic user interface.
- If you plan to upgrade to the new firmware release, please refer to the <u>Upgrade Instructions</u> for the correct firmware upgrade procedure.

For more detailed information regarding our switch products, please refer to <u>Related</u> <u>Documentation</u>.

You can also download the switch firmware and technical documentation from <a href="http://tsd.dlink.com.tw">http://tsd.dlink.com.tw</a>.

#### Content:

dlink

oreen

Revision History and System Requirement:	1
Upgrade Instructions:	2
Upgrade using Web-UI Upgrade using SmartConsole Utility	
New Features:	6
Changes:	6
Problem Fixed:	7
Known Issues:	8
Related Documentation:	0

# **Revision History and System Requirement:**

Firmware Version	Date	Model	Hardware Version
Runtime: V1.10.004 PROM: 1.0.1	27-Mar-2013	DGS-1100-08P	A1

# **D-Link** DGS-1100 Series Firmware Release Notes

Runtime: V1.10.011 PROM: 1.0.11		DGS-1100-08	A1
Runtime: V1.10.011 PROM: 1.0.2		DGS-1100-16 DGS-1100-24	A1
Runtime:V1.10.002 PROM:1.0.4		DGS-1100-05	A1
Runtime:V1.10.007 PROM:1.0.11	4-Oct-2012	DGS-1100-08	A1
Runtime:V1.10.008 PROM:1.0.2		DGS-1100-16 DGS-1100-24	A1
Runtime:V1.10.005 PROM:1.0.2	2-Jun-2012	DGS-1100-16 DGS-1100-24	A1
Runtime:V1.00.012 PROM:1.0.2		DGS-1100-16 DGS-1100-24	A1
Runtime:V1.10.002 PROM:1.0.8		DGS-1100-08	A1
v1.00.009	27-Dec-2010	DGS-1100-16 DGS-1100-24	A1

# **Upgrade Instructions:**

You can download the firmware from D-Link web site <u>http://tsd.dlink.com.tw</u>, and upgrade through web UI or SmartConsole Utility.

#### Upgrade using Web-UI

- 1. Connect a workstation installed with java SE runtime environment to any switch port of the device.
- 2. Open the web browser from the workstation and enter the IP address of the switch. The switch's default IP address is 10.90.90.90.
- 3. Enter administrator's password when prompted. The password is **admin** by default.
- 4. To update switch's firmware or configuration file, select **Tools > Firmware Backup & Upgrade** from the banner.





5. Click **Browse** to browse your inventories for a saved firmware file, and then click **Upgrade** after selecting the firmware file you want to restore.

Firmware Backup & Upgra	ade	
Backup Firmware to file :	Backup	
Upgrade firmware from file :	Browse	

6. Wait until the "Firmware Upgrade Successful" message pops up and login again after device boots up.



#### Upgrade using SmartConsole Utility

1. Connect a workstation installed with java SE runtime environment to any switch port of the device



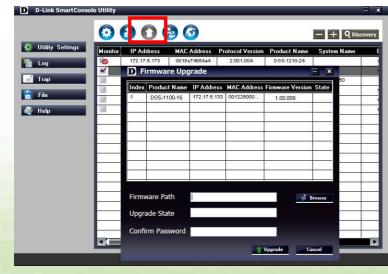
2. Execute SmartConsole Utility and click the "Discovery" button to search switches.

0	00	30				<b>h</b> son
Settings Manit	IP Address	HAC Address	Pistocol Version	Product Name	System Name	
	-					-
	-				-	_
					-	_
						-
			2			_
						-
	-					_
						-
						_
						-
	-					-
						8.0

3. Single-click on the icon of Monitor column to select the target switch.

	IP Address	MAC Address	Protocol Version	Product Name	System Na
10	172.17.5.173	0018e74884a4	2.001.004	DGS-1210-24	
~	172.17.5.133	001228000800	1.00.009	DGS-1100-16	
100	172.17.5.250	001346345292	2.001.001	D 0 S-1248 T	5F-250
	92.168.0.100	001e58044818	2.001.003	DGS-1216T	
10	192.168.0.1	0040f4821c31	2.001.002	DES-2110	
120	172.17.5.136	0011cabo45fe	2.001.003	DGS-1224T	

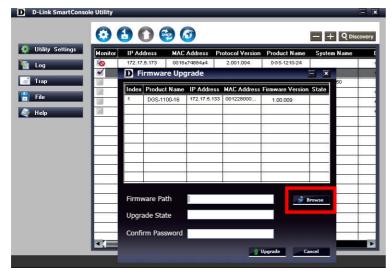
4. Click Firmware Upgrade button





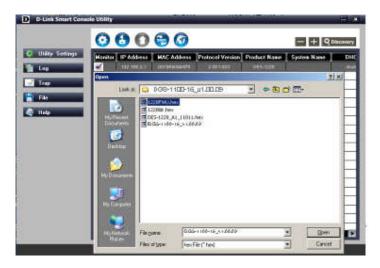
DGS-1100 Series Firmware Release Notes

5. Click Browse button and select the firmware file (Model name\_HW ver.\_FW ver. .hex) on your local hard drive.



D-Link

dlin

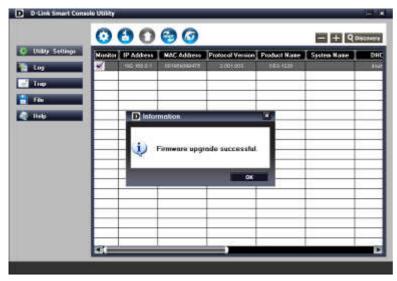


6. Enter password and click "Upgrade" button to start firmware upgrade. The default password is "admin".

Device Inform     Device IP     Device Mac	192.168.0.1 00195b099475			
— <b>Upgrade Sett</b> Firmware Path		Browse		
Upgrade State				
Confirm Passw	ord *****	Cancel		

**D-Link** DGS-1100 Series Firmware Release Notes

7. Once the message popped up, click "OK" button to complete the firmware upgrade



**New Features:** 

0	)GS-1100-05:	
	Firmware Version	New Features
	V1.10.002	First Release

#### DGS-1100-08:

Firmware Version	New Features
V1.10.011	NA
V1.10.007	<ol> <li>SmartConsole Utility v3.0</li> <li>Jumbo Frame</li> </ol>
V1.10.002	First Release

#### DGS-1100-08P:

<b>Firmware Version</b>	New Features
V1.10.004	First Release

#### DGS-1100-16/24:

<b>Firmware Version</b>	New Features
V1.10.011	NA
V1.10.008	1. SmartConsole Utility v3.0
V1.10.005	<ol> <li>Management VLAN</li> <li>Voice VLAN</li> </ol>
V1.00.009	First Release

# **Changes:**

dlink

DGS-1100-0	5:
Firmware Version	Changes



V1.10.002	First Release
-----------	---------------

#### DGS-1100-08:

Firmware Version	Changes
V1.10.011	Forbid to restore the configuration file from certain scenarios. For details, refer to table at "Know Issues" part.
V1.10.007	Move Menu Items "Surveillance VLAN" and "Voice VLAN" to Menu "VLAN".
V1.10.002	First Release

#### DGS-1100-08P:

Firmware Version	Changes
V1.10.004	First Release

#### DGS-1100-16/24:

Firmware Version	Changes
V1.10.011	Forbid to downgrad FW to previous version. For details, refer to table at "Know Issues" part.
V1.10.008	Move Menu Items "Surveillance VLAN" and "Voice VLAN" to Menu "VLAN".
V1.10.005 or later version	Forbid to restore the configuration file from certain scenarios. For details, refer to table at "Know Issues" part.
V1.10.002	First Release

# **Problem Fixed:**

DGS-1100-05:					
Firmware Version	Problems Fixed				
V1.10.002	First Release				

#### DGS-1100-08:

	Firmware Version	Problems Fixed
	V1.10.011	<ol> <li>Fix the issue that IGMP group from which all members have left is not removed (DRU2013011000002)</li> <li>Fix the issue that IGMP control packet is only processed in Management VLAN when Management VLAN is enabled (DRU20130109000004)</li> </ol>
	V1.10.007	1. When restoring configuration via another DGS-1100-08's configuration file, the device S/N number and hardware version in WebGUI will be overwritten or disappear (DI20130108000017)
	V1.10.002	First Release
dlinktor	een	



DGS-1100-08P:							
Firmware Version	Problems Fixed						
V1.10.004	First Release						

#### DGS-1100-16/24:

Firmware Version	Problems Fixed
V1.10.011	Fix the issue that when firmware upgrades from V1.00.009 and V1.00.012. (DI20130204000009) , the configuration will lost.
V1.00.012	Fix the configuration lost when FW upgrades from V1.00.009 to V1.10.005. Note: This Firmware will NOT cut in to production.
V1.00.009	First Release

# Known Issues:

Firmware Version	Issues	Workaround
V1.10.005/V1.10.008 (For DGS-1100-16/24)	If V1.10.005/V1.10.008 downgrade to V1.00.009/V1.00.012 and then upgrade to V1.10.005/V1.10.008 again, all ports of the switch can't link up.	Press on reset button and hold 3 secends at least to fatory reset the switch.
V1.10.005 (For DGS-1100-16/24)	When firmware V1.00.009 is upgraded to V1.10.005, the configuration and Serial Number will be lost.	Firmware V1.00.009 should be upgraded to V1.00.012 first, and then upgraded to V1.10.005. V1.00.012 can be downloaded from http://tsd.dlink.com.tw/
V1.10.002 (For DGS-1100-08)	When restoring configuration via another DGS-1100-08's configuration file, the device S/N number and hardware version in WebGUI will be overwritten or disappear.	Upgrade to V1.10.007
V1.00.009 (For DGS-1100-16/24)	First Release	

### DGS-1100-08 copy configuration and F/W upgrade/downgrade Issue:

Copy Configuration Copy From	Restore To	1.10.002	1.10.007	1.10.011 or later version	
V1.10.002	Result	The SN will be overwritten.*	A part of configurations will be factory reset.**	Forbid to restore	
V1.10.007	Result	The SN and a part of configurations will be error.***	Normal	Forbid to restore	

V1.10.011 or later version	Result	Forbid to restore	Forbid to restore	Normal	
F/W Upgrade or Downgrade From	То	1.10.002	1.10.007	1.10.011 or later version	
V1.10.002	Result	Normal	A part of configurations will be factory reset.**	Normal	
V1.10.007	Result	The SN and a part of configurations will be error.***	Normal	Normal	
V1.10.011 or later version	/1.10.011 or Result a		Normal	Normal	

#### Note :

dlink

\* :The SN only can be recovered throught RMA(Return Material Authorization), and the value of SN does not affect any functionality of the switch. **Suggest upgrade F/W to V1.10.011 first and then backup&restore configuration.** 

**\*\*** :The part of configurations include System Information, Trap Settings for SmartConsole, Surveillance VLAN and Voice Vlan will be factory reset. It should be set again by user. **Suggest upgrade F/W to V1.10.011 first and then backup&restore configuration.** 

**\*\*\*** :The SN only can be recovered throught RMA(Return Material Authorization), and the value of SN does not affect any functionality of the switch. The part of configurations Include System Information, Trap Settings for SmartConsole, Surveillance VLAN and Voice Vlan will be factory reset. It should be set again by user. **Suggest NOT to downgrade or backup configurations to old F/W.** 

**\*\*\*\*** :The SN and HW version will be recovered after upgrade F/W to V1.10.011 or later version but configurations need to set again. **Suggest NOT to downgrade or backup configurations to old F/W.** 

	Copy Configuration	Rest	-	1.00.009	1.00.012	1.10.005	1.10.008	1.10.01 late		
	Backup From	Т	0	1.00.009	1.00.012	1.10.005	1.10.000	versi		
	V1.00.009	Res	sult	Normal	Normal	Forbid to restore	Forbid to restore	Forbid to restore		
	V1.00.012	Res	sult	Normal	Normal	Forbid to restore	Forbid to restore	Forbid to restore		
	V1.10.005	Res	sult	Forbid to restore	Forbid to restore	Normal	Normal	Normal		
	V1.10.008	Res	sult	Forbid to restore	Forbid to restore	Normal	Normal	Normal		
	V1.10.011 or later version	Res	sult	Forbid to restore	Forbid to restore	Normal	Normal	Normal		
	F/W Upgrade or Downgrade	То	1.0	0.009	1.00.012	1.10.005	1.10	.008	1.10 1 o late	r
後の	reen									

#### DGS-1100-16/24 copy configuration and F/W upgrade/downgrade Issue:

From						version
V1.00.009	Result	Normal	Normal	The SN and configuration will be factory reset.*	The SN and configuration will be factory reset.*	Normal
V1.00.012	Result	Normal	Normal	Normal	The SN and configuration will be factory reset.*	Normal
V1.10.005	Result	The SN and configuration will be factory reset.**	Normal	Normal	Normal	Normal
V1.10.008	Result	The SN and configuration will be factory reset.**	The SN and configuratio n will be factory reset.**	Normal	Normal	Normal
V1.10.011 or later version	Result	Forbid	Forbid	Forbid	Forbid	Normal

#### Note :

\* : When firmware upgrade in this situation, the SN and configuration will be factory reset. Suggest upgrade F/W to V1.10.011 or Later version directly.

**\*\*** : When firmware downgrade in this situation, the SN and configuration will be factory reset. Suggest NOT to downgrade.

## **Related Documentation:**

- DGS-1100 Series User Manual \_
- DGS-1100 Series Getting Started Guide

